

GX0-3304G

1.8V CMOS Oscillator

- Competitive pricing for high volumes
- Miniature ceramic package with metal lid
- Industry standard footprint
- Enable / disable tristate function



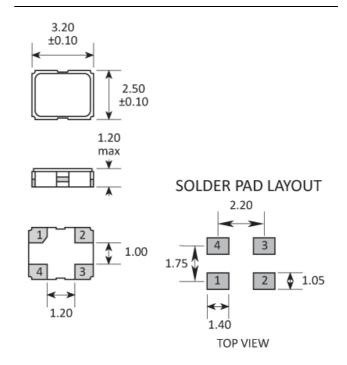
CONFIGURABLE OPTIONS	
Parameter	Option Code
Frequency	
Frequency stability	
* see note below	
Any	
±100ppm max	
±50ppm max	В
±25ppm max	А
Operating temperature range	
Any	
-20 to +70°C	
-40 to +85°C	I
-40 to +125°C	Н



SPECIFICATIONS

Frequency range	1.0 ~ 160.0MHz					
Dimensions	3.2 x 2.5 x 1.2mm					
Storage temperature range	-55 to +125°C					
Supply voltage (V _{DD})	+1.8V (±10%)					
Supply current	5mA max (≤16.0MHz)					
	12mA max (>17.0 ~ 80.0MHz)					
	20mA max (>81.0 ~ 160.0MHz)					
Logic levels	'0' level = 10%V _{DD} max					
	'1' level = 90%V _{DD} min					
Start up time	10ms max					
Waveform symmetry	45:55 @ 50%V _{DD}					
Driving ability	15pF CMOS					
Rise / fall time	7ns max					
Enable / disable	Tristate (control via pad 1)					
function						
Ageing	±5ppm / year max					

PACKAGE DRAWING



PAD	CONNECTION
1	Enable/Disable
2	Ground
3	Output
4	Supply

Dimensions in mm



ORDERING INFORMATION

To request a quotation for the GXO-3304G please use the configurable options form to choose the options you require and then submit your configured product to our team. Our expert advisers are always happy to help with your requirements and can be contacted on +44 1460 256 100 or at sales@golledge.com.

Following product selection you will be issued with a seven character Golledge part number. Your Golledge part number is the internationally accepted Golledge manufacturing part number (MPN) that should be used for all project documentation, including bills of materials (BoMs) and purchase orders.

If you have any queries regarding any of our documentation our dedicated sales team will be happy to help.

ENABLE / DISABLE FUNCTION

Input (pad 1)	Output (pad 3)				
Open	Enabled				
'1' level	Enabled				
'0' level	High Impedance				

MARKING

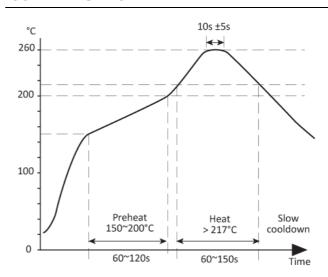
DC FREQUENCY

Marking type: Laser

DC = Date Code in YM, eg. "GF" = Jun 2017

	Α	В	С	D	Ε	F	G	Н	J	K	L	М
Υ	1	2	3	4	5	6	7	8	9	0		
M	Jan	Feb	Mar	Apr	May	Jun	Jul	Aug	Sep	Oct	Nov	Dec

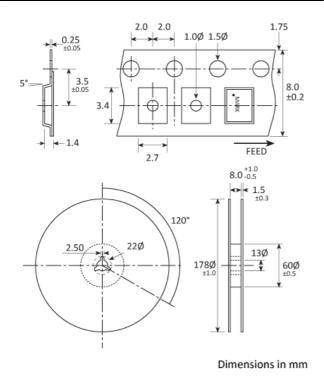
SOLDERING PROFILE



Lead free solderability limits: 260°C ±5°C x 10s ±5s x 2.



TAPE & REEL SPECIFICATION



HANDLING & STORAGE



Human Body Model (HBM) 1A (250V to <500V)



Moisture Sensitivity Level (MSL): 1 (or not applicable)

CONSTRUCTION

Ceramic body with gold-plated pads Metal lid, seam sealed

COMPLIANCE



Lead-free (< 0.1% by weight)



RoHS compliant with no exemptions. See our

declaration



REACH compliant. See our statement



Free of conflict minerals. See our declaration



Free of Halogens. <u>See our declaration</u>



Free of Ozone-depleting substances. <u>See our</u>

declaration