


GTXO-C76V

CMOS VCTCXO High Precision High

Temperature Tristate

- High Precision ±0.05ppm
- High Temperature Operation +105°C
- CMOS output
- Tri-state function



CONFIGURABLE OPTIONS	
Parameter	Option Code
Frequency	
Frequency stability	
Any	
±0.05ppm	А
±0.1ppm	В
±0.2ppm	Р
±0.28ppm	D
±0.5ppm	E
±1.0ppm	F
Temperature range	
Any	
-20 to +70°C	Ν
-40 to +85°C	I
-40 to +105°C	D
Supply voltage (V _{DD})	
Any	
+3.3V ±5%	L
+2.5V ±5%	J

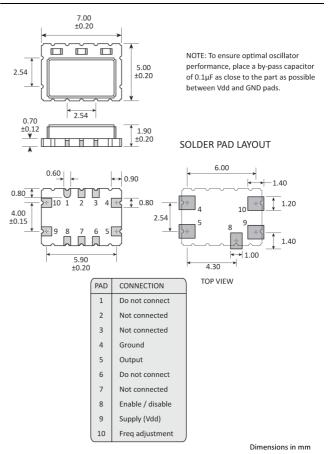
*Some combinations of frequency stability and wide temperature ranges may not be available. Our team will advise accordingly if this affects your enquiry.



SPECIFICATIONS

Frequency range	10.0 ~ 52.0MHz
Dimensions	7.0 x 5.0 x 2.10
Storage	-55 to +125 °C
temperature range	
Supply voltage	±0.1ppm, V _{DD} ±5%
stability	
Load stability	±0.05ppm, Z _L ±10%
Ageing	±1.0ppm max first year
Supply current	7.5mA max
Driving ability	15pF CMOS
Waveform	45:55 @ 50%V _{DD}
symmetry	
Logic levels	'0' level = 10%V _{DD} max
	'1' level = 90%V _{DD} min
Start up time	5ms max
Frequency	±5ppm, +1.5V ±1.0V
adjustment	
Phase noise (typ @	-130dBc/Hz @ 100Hz
20.0MHz)	-148dBc/Hz @ 1kHz
	-156dBc/Hz @ 10kHz
Frequency	±1.5ppm max, 60 mins after reflow
Tolerance @25°C	

PACKAGE DRAWING





ORDERING INFORMATION

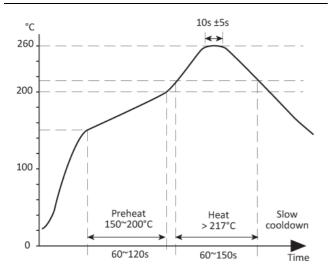
To request a quotation for the GTXO-C76V please use the configurable options form to choose the options you require and then submit your configured product to our team. Our expert advisers are always happy to help with your requirements and can be contacted on +44 1460 256 100 or at sales@golledge.com.

Once we've received your request our expert team will then produce a quotation tailored to meet your needs using the option codes you've selected.

Following product selection you will be issued with a seven character Golledge part number. Your Golledge part number is the internationally accepted Golledge manufacturing part number (MPN) that should be used for all project documentation, including bills of materials (BoMs) and purchase orders.

If you have any queries regarding any of our documentation our dedicated sales team will be happy to help.

SOLDERING PROFILE

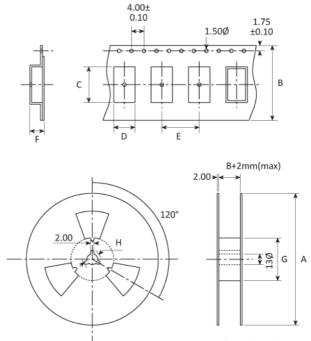


Lead free solderability limits: 260°C ±5°C x 10s ±5s x 2.

MARKING



TAPE & REEL SPECIFICATION



Dimensions in mm



HANDLING & STORAGE



Human Body Model (HBM) 1A (250V to <500V)

	-	-		
	_			
	- 4		4	
•		7	-	
	×.	-		٢.

Moisture Sensitivity Level (MSL): 1 (or not applicable)

COMPLIANCE



(P6) Lead-free (< 0.1% by weight)



RoHS compliant with no exemptions. See our

REACH compliant. See our statement



AulTa Sn W Free of conflict minerals. See our declaration



Free of Halogens. <u>See our declaration</u>

Ree of Ozone-depleting substances. <u>See our</u> declaration