


GTXO-99T

Sinewave TCXO High Precision Low g-Sensitivity Low Phase Noise

- High Precision <±0.1ppm
- Low g-Sensitivity <0.3ppb/g
- Stratum 3
- Clipped sine output
- Miniature SM package



CONFIGURABLE OPTIONS		
Parameter	Option Code	
Frequency		
Frequency stability		
Any		
±0.1ppm (-20 to +70°C only)	В	
±0.2ppm	Р	
Temperature range		
Any		
-20 to +70°C	N	
-30 to +85°C	S	
-40 to +85°C	I	
Supply voltage (V _{DD})		
Any		
+3.3V ±5%	L	
+2.5V ±5%	J	

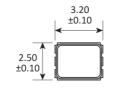


SPECIFICATIONS

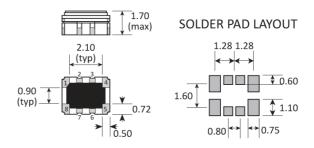
Frequency range	5.0 ~ 52.0MHz
Dimensions	3.2 x 2.5 x 1.58
Storage temperature	-55 to +125°C
range	
Supply current	5.0mA max
Output waveform	Clipped sine, 0.8V p-p, +DC offset
Load (Z _L)	10kΩ // 10pF
Start up time	5ms max
Phase noise (typ @	-130dBc/Hz @ 100Hz
10.0MHz)	-145dBc/Hz @ 1kHz
	-154dBc/Hz @ 10kHz
g-Sensitivity	0.3ppb/g typ., 0.5ppb/g max.
Frequency stability	±4.6ppm max
over 20 years	
*1 see note below	
Holdover stability	0.37ppm
*2 see note below	

^{*1} Stability is inclusive of calibration @25°C, reflow, supply voltage and load variation, 20 years ageing and frequency stability over temperature

PACKAGE DRAWING



NOTE: To ensure optimal oscillator performance, place a by-pass capacitor of $0.1\mu F$ as close to the part as possible between Vdd and GND pads, plus one of $0.033\mu F$ from pad 7 to ground.



PAD	CONNECTION
1	Not connected
2	Do not connect
3	Do not connect
4	Ground (GND)
5	Output 1
6	Enable / disable
7	Filter
8	Supply (Vdd)

Dimensions in mm

^{*2} Holdover stability is inclusive of frequency stability over temperature, supply voltage variation, and 24 hour ageing



ORDERING INFORMATION

To request a quotation for the GTXO-99T please use the configurable options form to choose the options you require and then submit your configured product to our team. Our expert advisers are always happy to help with your requirements and can be contacted on +44 1460 256 100 or at sales@golledge.com.

Once we've received your request our expert team will then produce a quotation tailored to meet your needs using the option codes you've selected.

Following product selection you will be issued with a seven character Golledge part number. Your Golledge part number is the internationally accepted Golledge manufacturing part number (MPN) that should be used for all project documentation, including bills of materials (BoMs) and purchase orders.

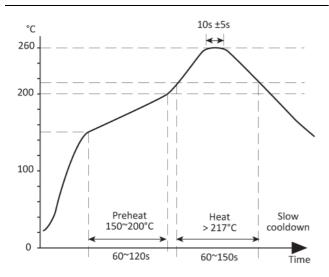
If you have any queries regarding any of our documentation our dedicated sales team will be happy to help.

MARKING

FREQUENCY
DC

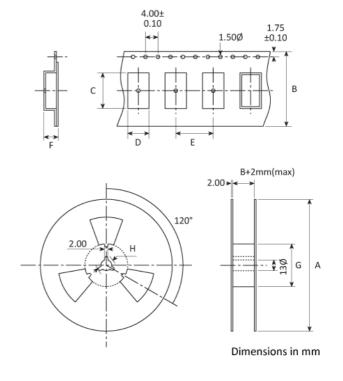
Pin 1
Marking type: Laser
DC = Date code

SOLDERING PROFILE



Lead free solderability limits: 260°C ±5°C x 10s ±5s x 2.

TAPE & REEL SPECIFICATION





HANDLING & STORAGE



Human Body Model (HBM) 1A (250V to <500V)



Moisture Sensitivity Level (MSL): 1 (or not applicable)

COMPLIANCE



P6 Lead-free (< 0.1% by weight)



RoHS compliant with no exemptions. See our

declaration



REACH compliant. See our statement



Au Ta Sn W Free of conflict minerals. See our declaration



Free of Halogens. <u>See our declaration</u>



Free of Ozone-depleting substances. <u>See our</u>

declaration